# Kentucky Lead Workgroup Meeting August 17, 2016 1:30 – 3:00 PM EST Kentucky Division of Water 300 Sower Blvd Frankfort, Kentucky 40601

- 1. Call Meeting to Order and Roll Call of Membership Greg Heitzman
- 2. Introduce Guests
- 3. Approve Minutes of June 15, 2016
- 4. Presentation by Distribution Piping Sub-group Bill Robertson
- 5. National Drinking Water Advisory Council Report on Lead Greg Heitzman
- 6. Review Sub-groups Assignments and Schedule
- 7. Discuss Report Template
- 8. Open Discussion for Workgroup
- 9. Public Comment Period
- 10. Next Workgroup Meeting, 1:30 PM September 21, 2016

# Drinking Water Advisory Council Lead in Drinking Water (LIDW) Work Group Draft Meeting Minutes August 17, 2016

In attendance: Greg Heitzman, Chair (BWK), Jennifer Burt (DPH), Tom Gabbard (DOW), Mike Gardner (BGMU), Ron Lovan (NKYW), Brad Montgomery (ACEC), Bill Robertson (PWWKY), Thomas Rockaway (UofL), Justin Sensabaugh (KYAW),

<u>Liaisons:</u> Gary Larimore (KRWA), Kay Sanborn (KYTN-AWWA)

Absent: Obe Cox (CCW), Rengao Song (LWC), Brian Thomas (MWD)

Division of Water (DOW): Sarah Gaddis, Samantha Kaiser, Todd Ritter

<u>Public Attendees</u>: Amber Agee (DPH), Lane Boldman (KCC), Samantha Morgan Faulkner (KYOAG-ORI), George Haynes II (DCA), Representative Dennis Horlander (LRC), Melissa A. Melton (RCAP), Jim Smith (CCW)

The meeting was held at the Kentucky Division of Water office, 300 Sower Blvd, Frankfort, KY and began at 1:35 p.m. EDT.

#### Call Meeting to Order and Roll Call of Membership

Chair Greg Heitzman led the roll call and noted the absent members.

#### Introduction of Guests

Guests introduced themselves.

#### Approve Minutes of June 15, 2016

Changes were made to June Meeting Minutes and the Workgroup approved the June Meeting Minutes by consensus.

#### Presentation by Distribution Piping Sub-group

Bill Robertson gave a Power Point presentation regarding water distribution and piping materials. Lead joints in cast iron piping (generally used prior to 1960) should not be a major area of focus for a source of lead contamination in drinking water. The primary source of lead in drinking water in distribution systems will be from lead service lines/piping, pipe fittings that contain lead, such as meters, brass/bronze fittings and valves and from lead based solder.

There is currently no easy method to inventory buried lead service lines. There are methods that require significant amounts of effort and are costly for utilities. He suggested that the first step in inventorying lead services lines is a detailed review of local plumbing codes, customer files, old system maps, old field books, purchasing records, board meeting minutes, etc. to try to determine the location of lead service lines, or the date that utilities phased out the use lead for service lines and replaced with newer materials, such as copper. Several cities, such as Paducah and Louisville report the use of copper as a substitute for lead, beginning in the 1930's. Some major US cities (i.e. Chicago) installed lead services into the 1980's.

The next step for inventory of lead service lines is using GIS systems to identify areas that have the greatest potential for lead service lines based on the age of the water main, age of homes, or other historical data, such as service line installation records. Utilities can then excavate adjacent to the water main and look at the service line material. This can be performed by conventional excavation with backhoe, or by using vacuum excavation or hand digging. Another suggested approach is testing the water for lead at each meter and also testing water at the tap inside the home, which is an indirect method but quicker and costs less. The data collected can be analyzed to determine if lead is detected between the water main and meter and between the meter and the customers tap. This method has been used with inconsistent results at best.

The workgroup discussed how utilities deal with lead service lines when they are found. Utilities are not required to, but most do, replace lead services lines once they are exposed during excavation in the field. There is a concern that during a partial lead service line replacement, disrupting the service line could cause elevated lead levels. Once the excavation process begins to find lead service lines, generalizing where they are located can be inaccurate. Lead service lines have been found in close proximity to excavated locations where no lead service line was found, often due to previous repairs on the service line or materials used by plumbers on premise plumbing. Every community is different and every location is different.

Each utility is responsible for their lead service line inventory; some utilities have acquired other water systems which makes it difficult to establish an inventory for those lines. Some utilities are waiting until regulators reach a decision regarding lead service line replacement. Other utilities (i.e. Louisville) have an active lead service line replacement program, replacing up to 1,500 per year. There is not a 'one size fits all' solution for eliminating lead service lines. Each utility should review its history of lead service lines, it's lead compliance record, and treatment methods to determine if a lead service line replacement program should be implemented.

Other issues that need to be addressed are how best to communicate to the public, elected officials, and regulators; how operators need be trained to identify lead service lines; and how to integrate these concepts into standard practice. The group also acknowledged the importance of public education and operator training.

#### National Drinking Water Advisory Council (NDWAC) Report of Lead

The NDWAC Report on Lead (hard copy provided to Workgroup members) is a good resource for the subgroups to use when preparing subgroup reports. Water industry leaders published this report in August 2015, prior to the Flint Michigan lead crisis and this allows a pre-Flint viewpoint on the lead service line issue.

#### Review Subgroups Assignments and Schedule

The Workgroup discussed the subgroup assignments and schedule. There will be no meeting in September. The Training subgroup will present at the meeting in October, and the Finance subgroup will present in November.

#### **Discuss Report Template**

The Workgroup was reminded to convert each presentation into a text document for its report. Mr. Heitzman will email the report template to the Workgroup members.

#### Open Discussion for Workgroup

The Workgroup discussed the U.S. EPA Drinking Water Workshop that will take place in Cincinnati, Ohio on August 23 - 25 and Kentucky Rural Water Association's Annual Conference August 22 - 24.

#### Public Comment Period

No public comments were made.

#### **Next Workgroup Meeting**

The Workgroup reached a consensus that there will be no meeting in September. The Workgroup decided the next meeting will be held on October 26, 2016 at 1:30 p.m. EDT at 300 Sower Boulevard, Frankfort, KY. All future meeting presentations will be pushed back by one month. Mr. Heitzman will update the Workgroup membership and schedule spreadsheet and forward to Workgroup members.

#### Adjournment

The meeting adjourned at 3:00 p.m. EDT.

Petro A Sec

THEY

# Drinking Water Advisory Council Lead in Drinking Water (LIDW) Work Group Draft Meeting Minutes August 17, 2016

<u>In attendance</u>: Greg Heitzman, Chair (BWK), Jennifer Burt (DPH), Tom Gabbard (DOW), Mike Gardner (BGMU), Ron Lovan (NKYW), Brad Montgomery (ACEC), Bill Robertson (PWWKY), Thomas Rockaway (UofL), Justin Sensabaugh (KYAW),

<u>Liaisons:</u> Gary Larimore (KRWA), Kay Sanborn (KYTN-AWWA)

Absent: Obe Cox (CCW), Rengao Song (LWC), Brian Thomas (MWD)

Division of Water (DOW): Sarah Gaddis, Samantha Kaiser, Todd Ritter

<u>Public Attendees</u>: Amber Agee (DPH), Lane Boldman (KCC), Samantha Morgan Faulkner (KYOAG-ORI), George Haynes II (DCA), Representative Dennis Horlander (LRC), Melissa A. Melton (RCAP), Jim Smith (CCW)

The meeting was held at the Kentucky Division of Water office, 300 Sower Blvd, Frankfort, KY and began at 1:35 p.m. EDT.

Call Meeting to Order and Roll Call of Membership

Chair Greg Heitzman led the roll call and noted the absent members.

Introduction of Guests

Guests introduced themselves.

Approve Minutes of June 15, 2016

Changes were made to June Meeting Minutes and the Workgroup approved the June Meeting Minutes by consensus.

#### Presentation by Distribution Piping Sub-group

Bill Robertson gave a Power Point presentation regarding water distribution and piping materials. Lead joints in cast iron piping (generally used prior to 1960) should not be a major area of focus for a source of lead contamination in drinking water. The primary source of lead in drinking water in distribution systems will be from lead service lines/piping, pipe fittings that contain lead, such as meters, brass/bronze fittings and valves and from lead based solder.

There is currently no easy method to inventory buried lead service lines. There are methods that require significant amounts of effort and are costly for utilities. He suggested that the first step in inventorying lead services lines is a detailed review of local plumbing codes, customer files, old system maps, old field books, purchasing records, board meeting minutes, etc. to try to determine the location of lead service lines, or the date that utilities phased out the use lead for service lines and replaced with newer materials, such as copper. Several cities, such as Paducah and Louisville report the use of copper as a substitute for lead, beginning in the 1930's. Some major US cities (i.e. Chicago) installed lead services into the 1980's.

The next step for inventory of lead service lines is using GIS systems to identify areas that have the greatest potential for lead service lines based on the age of the water main, age of homes, or other historical data, such as service line installation records. Utilities can then excavate adjacent to the water main and look at the service line material. This can be performed by conventional excavation with backhoe, or by using vacuum excavation or hand digging. Another suggested approach is testing the water for lead at each meter and also testing water at the tap inside the home, which is an indirect method but quicker and costs less. The data collected can be analyzed to determine if lead is detected between the water main and meter and between the meter and the customers tap. This method has been used with inconsistent results at best.

The workgroup discussed how utilities deal with lead service lines when they are found. Utilities are not required to, but most do, replace lead services lines once they are exposed during excavation in the field. There is a concern that during a partial lead service line replacement, disrupting the service line could cause elevated lead levels. Once the excavation process begins to find lead service lines, generalizing where they are located can be inaccurate. Lead service lines have been found in close proximity to excavated locations where no lead service line was found, often due to previous repairs on the service line or materials used by plumbers on premise plumbing. Every community is different and every location is different.

Each utility is responsible for their lead service line inventory; some utilities have acquired other water systems which makes it difficult to establish an inventory for those lines. Some utilities are waiting until regulators reach a decision regarding lead service line replacement. Other utilities (i.e. Louisville) have an active lead service line replacement program, replacing up to 1,500 per year. There is not a 'one size fits all' solution for eliminating lead service lines. Each utility should review its history of lead service lines, it's lead compliance record, and treatment methods to determine if a lead service line replacement program should be implemented.

Other issues that need to be addressed are how best to communicate to the public, elected officials, and regulators; how operators need be trained to identify lead service lines; and how to integrate these concepts into standard practice. The group also acknowledged the importance of public education and operator training.

#### National Drinking Water Advisory Council (NDWAC) Report of Lead

The NDWAC Report on Lead (hard copy provided to Workgroup members) is a good resource for the subgroups to use when preparing subgroup reports. Water industry leaders published this report in August 2015, prior to the Flint Michigan lead crisis and this allows a pre-Flint viewpoint on the lead service line issue.

#### Review Subgroups Assignments and Schedule

The Workgroup discussed the subgroup assignments and schedule. There will be no meeting in September. The Training subgroup will present at the meeting in October, and the Finance subgroup will present in November.

#### **Discuss Report Template**

The Workgroup was reminded to convert each presentation into a text document for its report. Mr. Heitzman will email the report template to the Workgroup members.

#### Open Discussion for Workgroup

The Workgroup discussed the U.S. EPA Drinking Water Workshop that will take place in Cincinnati, Ohio on August 23-25 and Kentucky Rural Water Association's Annual Conference August 22-24.

#### Public Comment Period

No public comments were made.

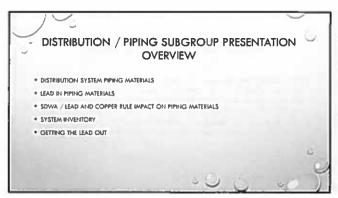
#### Next Workgroup Meeting


The Workgroup reached a consensus that there will be no meeting in September. The Workgroup decided the next meeting will be held on October 26, 2016 at 1:30 p.m. EDT at 300 Sower Boulevard, Frankfort, KY. All future meeting presentations will be pushed back by one month. Mr. Heitzman will update the Workgroup membership and schedule spreadsheet and forward to Workgroup members.

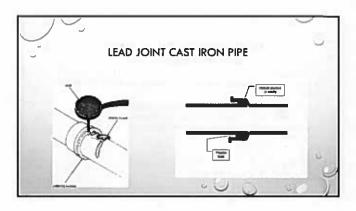
#### Adjournment


The meeting adjourned at 3:00 p.m. EDT.

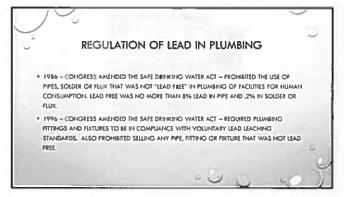












#### REGULATION OF LEAD IN PLUMBING

- 2011 CONGRESS PASSED THE REDUCTION OF LEAD IN DRINKING WATER ACT REVISED THE
  DEBINITION OF "LEAD FREE" BY LOWERING THE MAXIMUM CONTENT OF LEAD BY PIPE TO .25%
  AND ELIMINATED THE REQUIREMENT FOR LEAD FREE PRODUCTS TO BE IN COMPLIANCE WITH
  VOLUNTARY LEAD LEACHING STANDARDS.
- 2011 2013 EXEMPTED REQUIREMENTS TO BE "LEAD FREE" FOR PLUMBING FIXTURES USED FOR NON-POTABLE USE, FIRE HYDRANTS, DISTRIBUTION SYSTEM VALVES, SERVICE SADDLES, ETC.

### REGULATION OF LEAD IN WATER LEAD AND COPPER RULE

- \* PRIOR TO 1991 LEAD LIMIT WAS SET AT 50 PPB AT THE DISTRIBUTION SYSTEM ENTRY POINT
- 1991 LEAD AND COPPER RULE ESTABLISHED A MCLG OF 0 PPB, ESTABLISHED TESTING
  REQUIREMENTS AND FREQUENCY, ESTABLISHED AN ACTION LEVEL FOR LEAD OF 15 PPB,
  IDENTIFIED TREATMENT TECHNIQUE TO REDUCE CORROSION OF LEAD IN THE DISTRIBUTION
  SYSTEM.
- 2000 MINOR CORRECTIONS TO THE LEAD AND COPPER RULE ADDRESS IMPLEMENTATION ISSUES ARISING FROM LEGAL CHALLANGE

# REGULATION OF LEAD IN WATER LEAD AND COPPER RULE

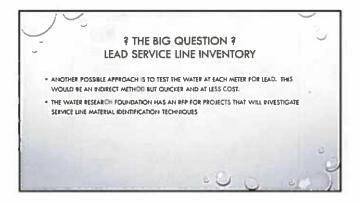
- 2004 MITHOR REVISIONS TO EARLIER REVISIONS CLEANED UP INADVERTENTLY DROPPED TEXT FROM PREVIOUS REVISION
- 2007 REVISIONS TO RULE (SHORT TERM REVISIONS) THESE REVISIONS ADDRESS
  MONITORING, TREATMENT, CUSTOMER AVVARENESS AND LEAD SERVICE LINE REPLACEMENT,
  THE REVISION ENSURED CUSTOMERS RECEIVED MEANINGFUL, TIMELY AND USEFUL
  INFORMATION.





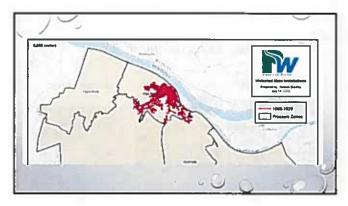
#### ? THE BIG QUESTION ? LEAD SERVICE LINE INVENTORY

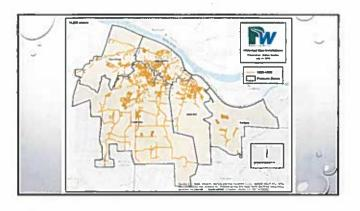
- . RIGHT NOW NO EASY METHOD EXISTS TO INVENTORY LEAD SERVICE LINES
- ONE POSSIBLE APPROACH IS A MULTI-STEP APPROACH WITH EACH SUB-EQUENT STEP REQUIRING MORE EFFORT AND COST FROM THE UTILITY
- WE CAN START WITH A DETAILED REVIEW OF LOCAL PLUMSING CODES, CUSTOMER FRES, OLD SYSTEM MAPS, OLD FIELD SOCKS, PURCHASING RECORDS, SOARD MEETING MINUTES, ETC. TO TRY AND DETERMINE THE LOCATION OF LEAD SERVICE INISIS OR THE LAST DATE THAT LEAD SERVICE LINES WERE INSTALLED IN THE DISTRIBUTION SYSTEM.
- WE CAN THEN USE OUT OIL SYSTEM TO IDENTIFY AREAS THAT HAVE THE GREATEST POTENTIAL FOR LEAD SERVICE LINES BASED ON THE ACE OF THE WATER MAIN
- FRIABLY WE CAN EXCAVATE ADJACENT TO THE METER OR AT THE CORPORATION STOP AND LOOK AT THE SERVICE LINE MATERIAL



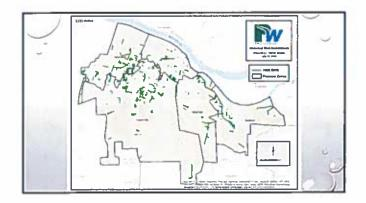


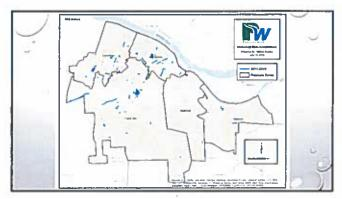











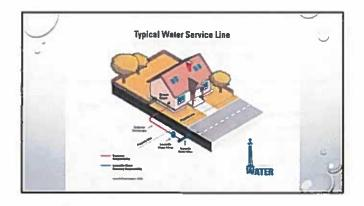


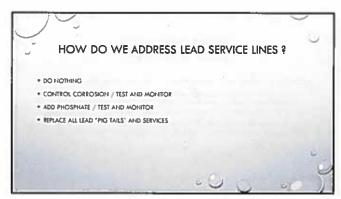




















## CORROSION CONTROL IS THIS THE ANSWER ?

- . CORROSION CONTROL WAS REVIEWED BY RENGAD SONG AT OUR LAST MEETING.
- IF WE IMPLEMENT CORROSION CONTROL WE MUST EVALUATE THE DISTRIBUTION SYSTEM TO DETERMINE THE BEST APPROACH FOR EACH SYSTEM. CORROSION CONTROL WITHOUT PHOSPHATES USUALLY RESULTS IN HIGH PH WATER LEAVING THE WATER TREATMENT PLANT.
- ONCE IMPLEMENTED, WE MUST MONITOR THE DISTRIBUTION SYSTEM TO MAKE SURE THE SELECTED APPROACH IS EFFECTIVE. IF NOT EFFECTIVE, WE CAN MODIFY OUR APPROACH.

## PHOSPHATE ADDITION IS THIS THE MIRACLE CHEMICAL ?

- POLY-PHOSPHATE WILL NOT PREVENT CORROSION. IT WILL HELP WITH "CLEANING UP" THE DISTRIBUTION SYSTEM.
- ORTHO-PHOSPHATE WILL HELP PREVENT CORROSION IN THE DISTRIBUTION SYSTEM BY COATING THE INTERIOR OF PIPES.
- PHOSPHATE ADDITION WORKS BEST AT A MODERATE PH OF 7.4 TO 7.8.
- TYPICAL DOSES OF PHOSPHATE RANGE FROM .6 MG/L TO 2.0 MG/L.

#### CORROSION CONTROL

- EVERY SYSTEM IS UNIQUE AND WHAT WILL WORK FOR ONE SYSTEM MAY OR MAY NOT
  WORK FOR ANOTHER. EACH SYSTEM WILL HAVE TO BE EVALUATED TO DETERMINE THE BEST
  APPROACH FOR CORROSION CONTROL
- DISTRIBUTION SYSTEM MONITORITIG IS ESSENTIAL FOR SUCCESS. IMPLEMENTATION IS NOT AS SIMPLE AS HOOKING UP A CHEMICAL FEED PUMP, HAVING THE CHEMICAL SALES PERSON SET THE DOSE AND YOUR DONE.
- UPPER MANAGEMENT MUST BE INVOLVED AND COMMITTED TO SUCCESS. CORROSION CONTROL CAN BE EXPENSIVE AND AT TIMES FRUSTRATING.



LEAD IN DRINKING WATER WORK GROUP 300 Sower Blvd, Frankfort, KY 40601 August 17, 2016 PUBLIC SIGN-IN SHEET

Phone number	(859) 539-2445	1574-307-295	502-10-16-5302	(604)564-4537	502. 782. 7050	mo kytnawwa.org	502.550.2992	502) 931-800 D		
Email Address	george, hannes @ Ky. gov	2	Samantha Faulthner@ley.gov	ambern.agee@ky.go	todd. ritter @ ky. sov	Section ANULA executivedirectors kytnawwa.org	Surah gaddis Oly, gov	relles 45th dest		
Agency/Organization	DCA	M. Construction	4 Party Gen Chica	KY Envised	Dow- C+TAS	KY/TN Section	Kr Daw	Ky Sporelle		
Name	Grorge Haynes I	CANE BOWAN	S. Worgan Faulener	Amber Age	Todd RITTER	Kay Sanborn	Sarah Gaditis	Heming Turlane		

LEAD IN DRINKING WATER WORK GROUP 300 Sower Blvd, Frankfort, KY 40601 August 17, 2016 WORK GROUP MEMBER SIGN-IN SHEET

										_	Š	)		
Phone number	en 851-268-6342	302-3479470	1622-548-012	(85) 223-3399	762-212-012	50-533-5073	TR-74-456	522/152-3272	502,875,5863	1 502-564 4637	2. 48 851 84 50			
<u>Email Address</u>	Justin. Sensabando e annatacion	CON OCUD COM	9. Chemone & Kenn. oney	binontaginery@grwinc.com	probertsonopowaky 1.com	ghat 2 mend blancker by . con	rigardus Clapuly Colle	gottany Olassillo.cd	Mama Cap Ky, Org	iennifera. burt 2/4.500 502-564 4537	Received Notwateriates			
Agency/Organization	Kirtulay Hourices	Chroll CowMER	Ky Russe WANCE	ACEC-KY (URW)	LADOCAR KATER	BIRLING	Revin	Vorc	RCAP	Holl	NKYWARI			
Name	Lype Suspand	Dim Smith	THEY LARINGER	BRUD MONTGOMERY	BULL KORERTSON	HEG HENTSALD	Mile Tardwer	10M/corsus	Melissa A Melton	Jensify Bart	Xon		~	